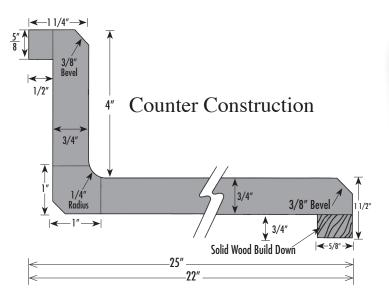
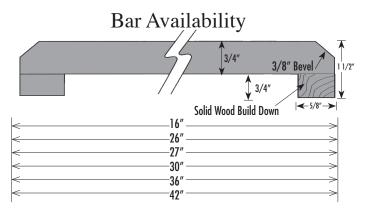
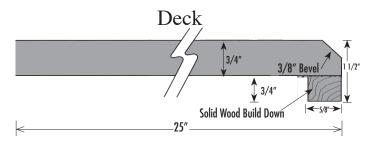
Bevel









Cultman Cabinet Supply COMPANY Quality You Can Depend On!

General Information

- The front build-down strip is solid kiln-dried hardwood to resist moisture around sink and over dishwasher where steam escapes.
- The front edge and top of the backsplash have a 3/8" bevel which can be ordered in the same color of laminate as the surface or in an accent color.
- Matching mould is available for building island tops or capping ends for a complete bevel top.
- ❖ The cove has a 1/4" radius for easy clean-up.
- The backsplash has a 1/2" scribe to allow tolerance for uneven walls.
- Special bar and top widths are available upon request.
- Loose backsplashes are available for deck tops.

(256) 734-1540 Fax: 256-734-1021 P.O. Box 1150 / 1735 Childhaven Road N.E. Cullman, Alabama 35055-5901 www.cullmancabinet.com

CULLMAN HAS BEEN PRODUCING COUNTERTOPS SINCE 1954
MAKING US THE OLDEST POST-FORMING PLANT IN THE SOUTHEAST. WITH 8 SPECIAL PROFILES AND THE REGION'S
LARGEST IN-HOUSE INVENTORY WE ARE EQUIPPED AND READY TO FILL ALL YOUR LAMINATE COUNTERTOP NEEDS.